Presenting Author: Jesús Argente; jesus.argente@fundacionendo.org

Sadaf Farooqi, MB, ChB, PhD¹; Wendy Chung, MD, PhD²*; Martin Wabitsch, MD, PhD³*; Cecilia Scimia, MD, PhD⁴*; Madhura Srinivasan, MS⁴*; Shuang Hu, MS⁴*; Jesús Argente, MD, PhD⁵⁵*

Wellcome-MRC Institute of Metabolic Science and NIHR Cambridge Biomedical Research Centre, University of Cambridge, UK; Division of Pediatrics, Columbia University, New York, NY, USA; Division of Pediatrics Endocrinology and Diabetes, Center for Rare Endocrine Diseases, Department of Pediatrics and Adolescent Medicine, University of Ulm, Ulm, Germany; Rhythm Pharmaceuticals, Inc., Boston, MA, USA; Department of Pediatrics and Pediatrics

* Potential conflict of interest may exist. Refer to the Meeting App.

Summary

■ The demonstrated efficacy and tolerability of setmelanotide treatment after ~1 year in patients with SH2B1 heterozygous variants or chromosome 16p11.2 deletion encompassing SH2B1 support the continued investigation of setmelanotide in this population, which is underway in the ongoing Phase 3 EMANATE trial (NCT05093634)

Introduction

- The central melanocortin-4 receptor (MC4R) pathway is a key regulator of energy balance and body weight¹
- SH2B adaptor protein 1 (SH2B1) binds to Janus kinase 2 and enhances leptin signaling through the MC4R pathway^{1,2}
- Variants in *SH2B1* or a 220–kilobase pair distal deletion of chromosome 16p11.2, encompassing *SH2B1*, is associated with hyperphagia (pathologic insatiable hunger); early-onset, severe obesity; reduced final height; and insulin resistance²⁻⁴
- Treatment with setmelanotide, an MC4R agonist, was associated with weight loss and hunger reduction after 3 months in patients with *SH2B1* heterozygous variants or chromosome 16p11.2 deletion encompassing *SH2B1* in a Phase 2 trial⁵

Objective

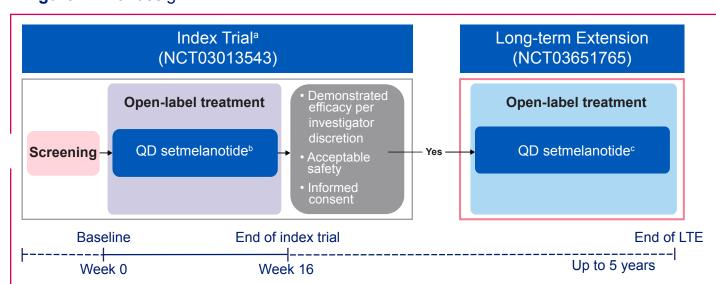
■ To assess the continued efficacy of ~1 year of setmelanotide treatment in patients with SH2B1 deficiency obesity

Methods

Trial Design

- Patients were eligible for this long-term extension (LTE) trial (NCT03651765) if they
- Completed a prior (index) trial in which they received setmelanotide
- Demonstrated clinical benefit at the discretion of the investigator
- Patients began the LTE immediately following the completion of the index trial (Figure 1)
- Patients continued the same dose of setmelanotide from the index trial
- Trial visits occurred approximately every 3 months

Figure 1. Trial design.



^eIndex trial data were previously presented at ObesityWeek^e; November 1-5, 2021; Virtual. ^eSetmelanotide initiated at 2.0 mg QD for those aged >16 years and 1.0 mg QD for those aged 6 to 16 years. Doses were titrated upward by 1.0 mg every 2 weeks until patients received 3.0 mg QD. ^eLong-term extension continued at the same dose at completion of the index trial. LTE, long-term extension; QD, once daily.

- This analysis was performed in a cohort of patients with *SH2B1* heterozygous variants or a chromosome 16p11.2 deletion that encompasses *SH2B1*
- These patients received 16 weeks of setmelanotide treatment as part of the index trial
- Patients were ≥6 years old at the time of enrollment in the index trial
- Obesity was defined as body mass index (BMI) ≥30 kg/m² (for those aged ≥16 years) or BMI ≥95th percentile (for those aged 6-16 years) in the index trial
- Patients were not eligible for the index trial if they had recent weight loss (>2% within 2 months), received obesity medication (within 3 months), or had gastric bypass (within 6 months or resulting in >10% weight loss)

Outcomes

- Outcomes were assessed after ~1 year of setmelanotide treatment across the index and LTE trials relative to index trial baseline
- Change in BMI was reported for all patients, regardless of age
- Age-relevant weight-related measures were analyzed separately for adult (≥18 years) and pediatric (<18 years) subgroups to minimize the confounding and dilution of treatment effect due to including still-growing pediatric patients with the adult population
- In adults, changes in weight are reported
- In pediatric patients, BMI Z score and percentage of the BMI 95th percentile (%BMI₉₅) are reported
- A responder is defined as a patient who achieves ≥5% weight loss at Month 3
- Frequency of adverse events was also assessed

Results

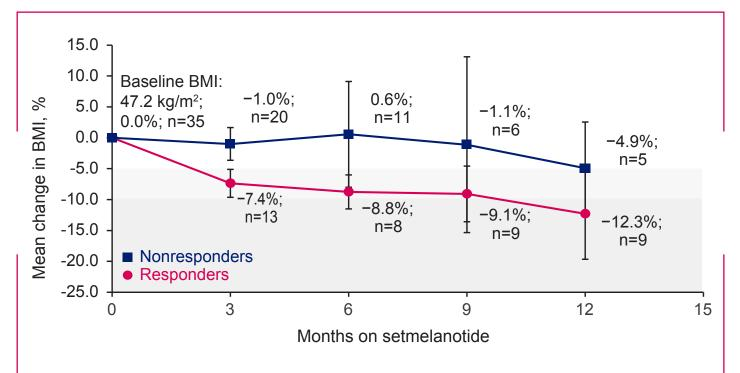
Patient Disposition and Baseline Characteristics

- In total, 35 patients with obesity and *SH2B1* heterozygous variants or chromosome 16p11.2 deletion encompassing *SH2B1* had enrolled in the index trial
- Nineteen patients entered the LTE trial (8 with *SH2B1* heterozygous variants and 11 with chromosome 16p11.2 deletion encompassing *SH2B1*)
- As of October 29, 2021, 19, 15, and 14 of those patients had received at least 6, 9, and 12 months of treatment, respectively
- Population sizes decrease at later time points during the LTE trial because some patients have not reached 6, 9, or 12 months
- Seventeen patients are ongoing, and 2 patients discontinued by voluntary withdrawal during the LTE trial
- At index trial baseline, mean (standard deviation [SD]) age was 31.1 (17.3) years, and 68.6% of patients (24 of 35) were female

Efficacy Outcomes

- Patients had a mean (SD) BMI of 47.2 (12.8) kg/m² at index trial baseline
- Mean (SD) percent change in BMI was -3.4% (8.1%; n=19), -5.9% (10.0%; n=15), and -9.7% (8.0%; n=14) at Months 6, 9, and 12, respectively; mean percent change in BMI by responder status is shown in Figure 2

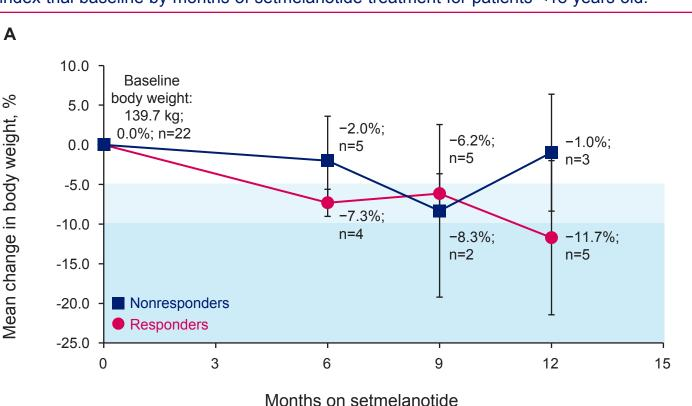
Figure 2. Mean percent change in BMI from index trial baseline by months of setmelanotide treatment.

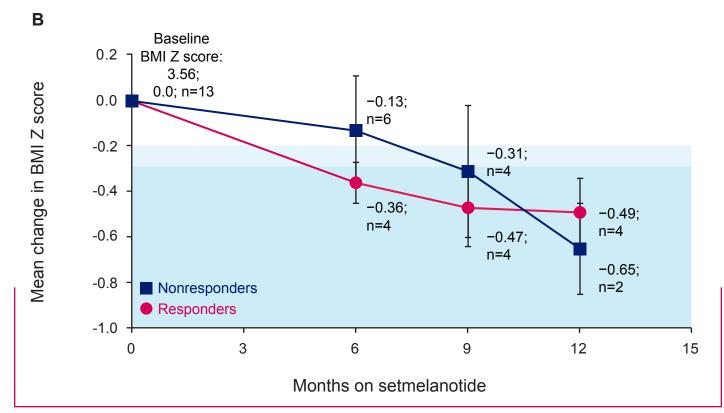


A responder is defined as a patient who achieves ≥5% weight loss at Month 3. Error bars show standard deviation. Shading denotes benchmarks of −5% and −10% change. This trial is ongoing. BMI, body mass index.

- In patients aged ≥18 years (n=22)
- Mean (SD) body weight was 139.7 (35.4) kg at index trial baseline
- Mean (SD) percent change in body weight was −4.4% (5.0%; n=9), −6.8% (5.0%; n=7), and −7.7% (10.0%; n=8) at Months 6, 9, and 12, respectively; mean percent change in body weight by responder status is shown in Figure 3A
- In patients aged <18 years (n=13)
- Mean (SD) BMI Z score was 3.56 (0.60) and mean (SD) %BMI₉₅ was 154.5% (35.5%) at index trial baseline
- Mean (SD) change in BMI Z score was −0.55 (0.17; n=6) at Month 12; mean change in BMI Z score by responder status is shown in Figure 3B
- 100% of patients (6 of 6) achieved both a ≥0.3-point and ≥0.2-point reduction in BMI Z score at Month 12
- Mean (SD) change in %BMI₉₅ was −9.7% (11.4%; n=10), −15.9% (12.0%; n=8), and −22.5% (8.5%; n=6) at Months 6, 9, and 12, respectively

Figure 3. (A) Mean percent change in body weight from index trial baseline by months of setmelanotide treatment for patients ≥18 years old. **(B)** Mean change in BMI Z score from index trial baseline by months of setmelanotide treatment for patients <18 years old.



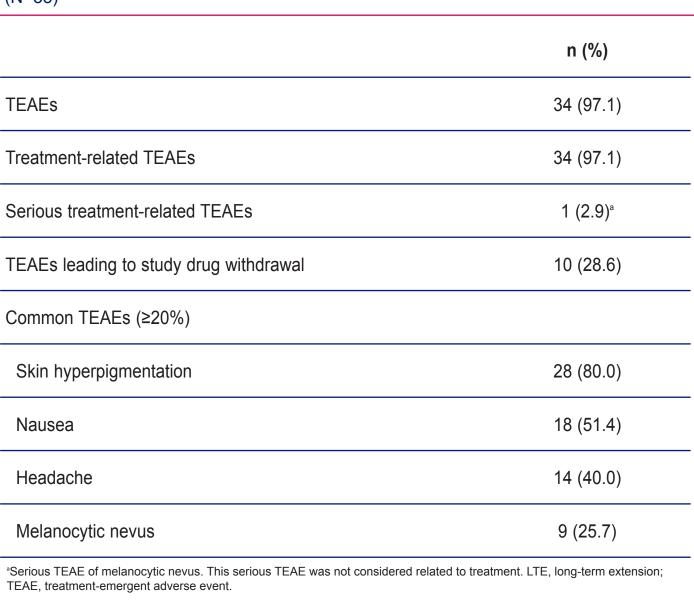


A responder is defined as a patient who achieves ≥5% weight loss at Month 3. Error bars show standard deviation. Shading denotes multiple clinically relevant change thresholds.^{6,7} This trial is ongoing. BMI, body mass index.

Safety Outcomes

- No patients discontinued because of adverse events during the LTE
- No new safety concerns emerged during long-term treatment (Table)

Table. Adverse Events Occurring During the Index and LTE Trials in the Safety Population (N=35)



CONCLUSION

- One year of MC4R agonist treatment with setmelanotide was associated with clinically meaningful reductions in weight-related measures in patients with SH2B1 deficiency obesity
- Patients who continued setmelanotide treatment after Month 3 generally continued to experience improvements in weight-related measures irrespective of responder classification
- Small population sizes precluded comparison of the magnitude of effects between responders and nonresponders

Acknowledgment

This study was sponsored by Rhythm Pharmaceuticals, Inc. Assistance with preparation of this poster was provided under the direction of the authors by Kristin French, PhD, and David Boffa, ELS, of MedThink SciCom and funded by Rhythm Pharmaceuticals, Inc.

References:

- **1.** Yazdi et al. *PeerJ*. 2015;3:e856.
- 2. Doche et al. *J Clin Invest*. 2012;122:4732-4736.
- **3.** Bochukova et al. *Nature*. 2010;463:666-670.
- Tabet et al. Eur J Hum Genet. 2012;20:540-546.
 Argente et al. Poster presented at: ObesityWeek®; November 1-5, 2021; Virtual.
- **6.** Knowler et al. *N Engl J Med*. 2002;346:393-403.
- 7. US Preventive Services Task Force et al. *JAMA*. 2017;317:2417-2426.